

# Ratings Direct<sup>®</sup>

## Zuger Kantonalbank

#### **Primary Credit Analyst:**

Lukas Freund, Frankfurt + 49-69-3399-9139; lukas.freund@spglobal.com

#### **Secondary Contact:**

Anna Lozmann, Frankfurt + 49 693 399 9166; anna.lozmann@spglobal.com

#### Table Of Contents

Ratings Score Snapshot

Credit Highlights

Outlook

**Key Metrics** 

Anchor: 'a-' For Banks Solely Operating In Switzerland

Business Position: Strong Home Turf, But Concentrated Business Model Amid Significant Competition

Capital And Earnings: Very Strong Capitalization With Sound Earnings Generation Capacity

Risk Position: Sound Underwriting Standards And Very Good Asset Quality

Funding And Liquidity: Strong Retail Deposit Franchise, With Low Reliance On Wholesale Funding And Adequate Liquidity

Comparable Rating Analysis

Support: Four Notches Of Uplift For Extremely High Likelihood Of Extraordinary Support

## Table Of Contents (cont.)

Environmental, Social, And Governance

**Key Statistics** 

Related Criteria

Related Research

## **Zuger Kantonalbank**

#### **Ratings Score Snapshot**

**Issuer Credit Rating** AA+/Stable/A-1+

SACP: a		<b></b>	Support: +4 —	<b>—</b>	Additional factors: 0
Anchor	а-		ALAC support	0	Issuer credit rating
Business position	Adequate	0		-	
Capital and earnings	Very strong	+2	GRE support	+4	
Risk position	Adequate	0			881/Ctable/8-41
Funding	Adequate	0	Group support	0	AA+/Stable/A-1+
Liquidity	Adequate				
CRA adjustm	ent	-1	Sovereign support	0	

ALAC--Additional loss-absorbing capacity. CRA--Comparable ratings analysis. GRE--Government-related entity. ICR--Issuer credit rating. SACP--Stand-alone credit profile.

## **Credit Highlights**

Overview	
Key strengths	Key risks
Extremely high likelihood of support from the financially strong Swiss Canton of Zug.	Concentrated business model and higher risk appetite than most peers due to its material exposure to the property sector.
Very strong capitalization and sound asset quality.	Significant competition from neighboring cantonal and cooperative banks in the small canton of Zug.

S&P Global Ratings expects Zuger Kantonalbank (ZGKB) to show resilience amid increasing macroeconomic pressure.

Despite higher inflation and a more volatile business environment, ZGKB has so far proved remarkedly resilient with a net profit of Swiss franc (CHF) 62.6 million. We forecast ZGKB will maintain its sound return on equity (ROE) of 6.5%-7.5% in the next two years, supported by its solid franchise in Zug and expanding asset management business.

ZGKB's very strong capitalization and sound asset quality are a rating strength. We expect ZGKB to maintain its superior capitalization, as measured by our risk-adjusted capital (RAC) ratio of 23.7% at year-end 2022, with 25.5%-26.5% anticipated over our forecast horizon of two years. Increasing earnings, stable and low payouts, and moderate business growth support our assessment.

We expect ZGKB will maintain its integral link with and very important role for the Canton of Zug. ZGKB has a very important role in, and integral link with, the Canton of Zug given its high market share of 50%. If it were to default, this would cause significant financial stress for the canton. Our analysis is also supported by the cantonal guarantee, which

is stipulated by law. We believe there is an extremely high likelihood that the canton would provide sufficient and timely support to the bank if needed.

#### Outlook

The stable outlook on ZGKB reflects our expectation that the bank's government-related entity (GRE) status, entailing an extremely high likelihood of support from the Canton of Zug, will remain unchanged over the next 24 months. Our ratings on ZGKB are sensitive to our assessment of the owner's ability and willingness to support the bank.

#### Downside scenario

If we perceived a weakening in ZGKB's role for or link with the canton, this could lead us to revise our assessment of the bank's GRE support. However, we do not envisage such a scenario in the next two years. Also, if this were to happen, we would expect ZGKB's existing obligations to be grandfathered. The sensitivity of the rating to a potential downward revision of the stand-alone credit profile (SACP) is very limited.

#### Upside scenario

We consider rating upside to be remote. We could consider revising ZGKB's SACP upward if the bank demonstrates sustained and stable operations over the cycle without signs of weakening asset quality or earnings. However, a one-notch improvement of the SACP would not translate into a higher issuer credit rating.

## **Key Metrics**

Zuger KantonalbankKey ratios and forecasts							
	Fiscal year ended Dec. 31						
(%)	2021a	2022a	2023f	2024f	2025f		
Growth in operating revenue	6.0	6.7	16.0-19.6	(4.1)-(5.0)	2.3-2.8		
Growth in customer loans	5.6	3.7	4.6-5.6	2.5-3.1	2.3-2.9		
Net interest income/average earning assets (NIM)	1.1	1.1	1.2-1.4	1.1-1.2	1.1-1.2		
Cost to income ratio	51.6	52.9	49.2-50.5	52.9-54.2	52.8-54.1		
Return on average common equity	5.4	6.9	7.7-8.5	6.5-7.2	6.6-7.3		
Gross nonperforming assets/customer loans	0.3	0.2	0.2-0.2	0.2-0.2	0.2-0.2		
Risk-adjusted capital ratio	23.6	23.7	25.3-26.6	25.3-26.6	25.5-26.8		

All figures are S&P Global Ratings-adjusted. a--Actual. f--Forecast. NIM--Net interest margin.

## Anchor: 'a-' For Banks Solely Operating In Switzerland

Our anchor for banks operating mainly in Switzerland, like Bank ZGKB, is 'a-'. We consider the trend for economic and industry risk in Switzerland to be stable.

The Swiss private sector has proven its resilience against multiple external stress scenarios. We expect Swiss households and corporates to maintain credit strength despite the worsening economic outlook. This reflects the superior financial strength of Swiss households and corporations, and banks' prudent underwriting standards (which focus on collateralized lending, mainly residential mortgages or Lombard loans). Overall, we see limited risk to Swiss households on debt servicing capacity from rising rates. At the same time, we believe the deceleration in house price rises should remain manageable for Swiss banks' mortgage exposures. This is because banks' existing stock of mortgage loans are predominately fixed-rate and underwriting standards already integrate much higher interest rates into affordability assessments. In any case, we believe that a strong Swiss labor market, tight and inelastic supply in housing, and ongoing high demand due to persistently high immigration support house prices.

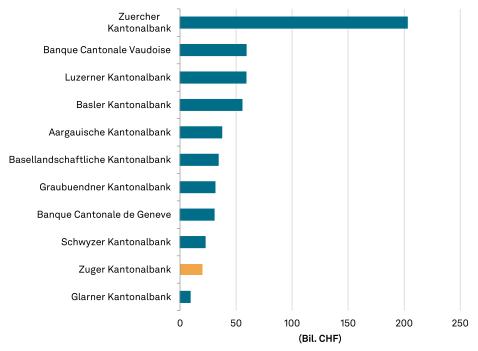
Our view of industry risk in Switzerland encompasses the stability of the domestic banking sector, despite the failure of Credit Suisse. In general, we do not observe a loss in customer confidence in Swiss banking, as many domestic banks profited from inflows of assets under management and deposits from Credit Suisse after outflows escalated in 2022. Money laundering and the threat of additional sanctions remain tail risks for the Swiss banking sector.

### Business Position: Strong Home Turf, But Concentrated Business Model Amid **Significant Competition**

Based on ZGKB's stable but predominantly regionally focused market position, we view its business profile as on par with domestically focused Swiss peers. ZGKB is a midsize cantonal bank with a high market share of about 50% in retail and corporate banking in the Canton of Zug and less so in the surrounding cantons, driven by an increasing use of online mortgage agents such as Moneypark. The bank primarily finances retail mortgages and smaller corporate clients as well as more affluent clients in the Zug region.

Assets under management were CHF18.1 billion as of June 30, 2023. ZGKB plans to expand its asset and wealth management business outside the Canton of Zug due to limited growth potential within its home market. Due to several contenders, we consider this business as highly competitive—requiring material investments in infrastructure and personnel.

Chart 1 Zuger Kantonalbank is a small to midsize Cantonal Bank Total assets in first-half 2023



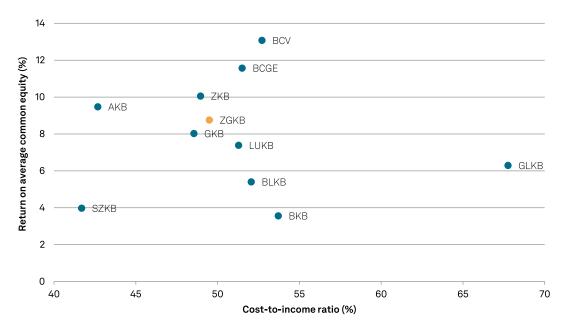
CHF--Swiss franc. Source: S&P Global Ratings.

Copyright © 2023 by Standard & Poor's Financial Services LLC. All rights reserved.

We see the risk of disruption to ZGKB's business model from new digital competitors as moderate. That said, given its wealthy, dynamic, and international client base, we consider significant investments are needed to keep up and close the gap with competitors. We view the bank's initiative to increase its digital and base product offerings as positive to avoid digital disruption.

With the acquisition of Immofonds Asset Management AG (IFAM) in July 2022, ZGKB exhibits an increase in its cost-to-income ratio at 49.5% as of mid-year 2023, putting it on par with cantonal peers. The bank's return on equity of 8.7% at mid-year 2023 was slightly above those of most domestic peers. As also the case for most domestic peers, we consider return on equity level in the context of ZGKB's very high equity base, which limits insights from a wider international comparison.

Chart 2 ZGKB's efficiency remains on par with its peers Sound return on equity (as of June 30, 2023)



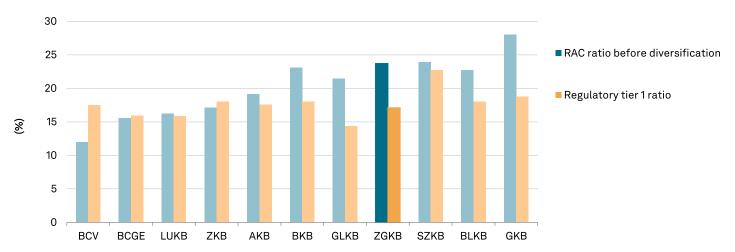
AKB--Aargauische Kantonalbank. BCGE--Banque Cantonale de Geneve. BCV--Banque Cantonale Vaudoise. BLKB--Basellandschaftliche Kantonalbank. BKB--Basler Kantonalbank. GLKB--Glarner Kantonalbank. GKB--Graubuendner Kantonalbank. LUKB--Luzerner Kantonalbank. SZKB--Schwyzer Kantonalbank. ZKB--Zuercher Kantonalbank. ZGKB--Zuger Kantonalbank. Source: S&P Global Ratings.

Copyright © 2023 by Standard & Poor's Financial Services LLC. All rights reserved.

## Capital And Earnings: Very Strong Capitalization With Sound Earnings **Generation Capacity**

We consider ZGKB's solid capital position a rating strength, especially in comparison with global peers. We expect the bank's RAC ratio of 23.7% at year-end 2022 to increase and stabilize at about 25.5%-26.5% over our forecast horizon. Our RAC forecast is underpinned by the expectation of increasing retained earnings and only modest credit growth.

Chart 3 ZGKB has very strong capitalization in a global comparison and in line with peers S&P Global Ratings RAC ratio at Dec. 31, 2022



RAC--Risk adjusted capital. AKB--Aargauische Kantonalbank. BCGE--Banque Cantonale de Geneve. BCV--Banque Cantonale Vaudoise. BLKB--Basellandschaftliche Kantonalbank. BKB--Basler Kantonalbank. GLKB--Glarner Kantonalbank. GKB-Graubuendner Kantonalbank. LUKB--Luzerner Kantonalbank. SZKB--Schwyzer Kantonalbank. ZKB--Zuercher Kantonalbank. ZGKB--Zuger Kantonalbank Source: S&P Global Ratings.

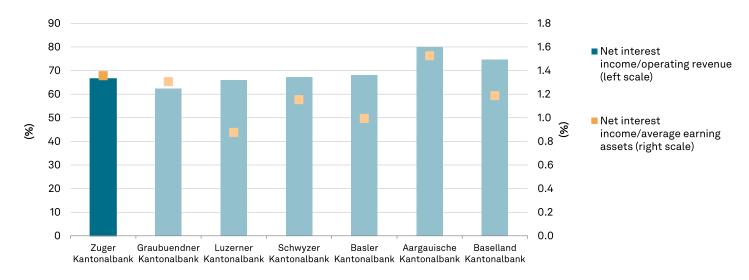
We project ZGKB's three-year average earnings buffer, which measures the capacity for a bank's earnings to cover normalized losses, will be strong at about 1.5% over the medium term, supported by its predictable and stable earnings. We do not assume any changes to the bank's dividend policy of distributing CHF220 per share, which amounts to about CHF65 million, to the Canton of Zug and other shareholders.

We view ZGKB's capital as very high quality because we currently do not consider hybrid instruments in our calculation. This reflects that its capital base consists solely of common equity.

## Risk Position: Sound Underwriting Standards And Very Good Asset Quality

Similar to other cantonal bank peers, ZGKB's nonperforming assets were lower than the system average of 0.5% in 2022 at about 0.2% of customer loans. This is based on sound underwriting standards, demonstrated by very low loan-to-value figures with less than 2.15% of the total portfolio being above 66%. We do not expect the bank will deviate from its underwriting criteria, which supports asset quality through the cycle.

Chart 4 ZGKB's reliance on interest income similar to Cantonal peers Sound interest margins (as of June 2023)



Source: S&P Global Ratings.

Copyright © 2023 by Standard & Poor's Financial Services LLC. All rights reserved.

The bank's balance sheet is dominated by mortgage lending at about 68% of the total. ZGKB's approximate 17% share of office and business properties is higher than that of peers, driven by the economic structure in its homecanton which attracts many international corporates due to its favorable tax regime. Due to the material exposure to commercial real estate, we think that the bank is slightly more sensitive to economic downturns than its cantonal bank peers.

Exposures outside the canton currently account for 25% of the total portfolio, which is broadly in line with the peer average. We think that in terms of the risk profile, the activities outside of the canton are similar to those locally.

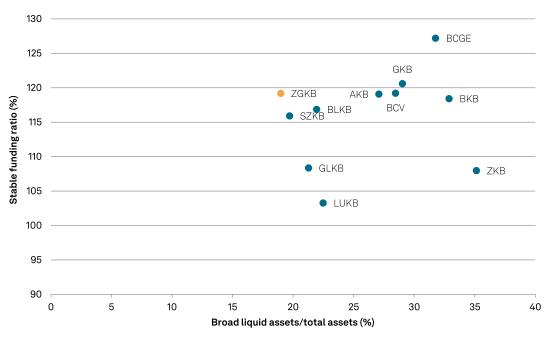
ZGKB engages in very limited trading activities, generating only marginal market risk, comprising mainly interest rate risk from mismatches in asset-liability management, which are adequately hedged, in our view.

### Funding And Liquidity: Strong Retail Deposit Franchise, With Low Reliance On Wholesale Funding And Adequate Liquidity

Our funding assessment for ZGKB remains comfortably in line with domestic peers. The guarantee provided by the canton implicitly supports funding and liquidity, as it reinforces confidence resulting in the stability of customer deposits.

We expect ZGKB's stable funding ratio will remain above 110% over the next two years from 119% as of June 2023, which is in line with that of other domestic banks. Core customer deposits accounted for 76.4% of the funding base at June 30, 2023, and we view this base as stable.

Chart 5 ZGKB has funding metrics in line with peers Adequate liquidity ratios (as of June 30, 2023)



AKB--Aargauische Kantonalbank. BCGE--Banque Cantonale de Geneve. BCV--Banque Cantonale Vaudoise. BLKB--Basellandschaftliche Kantonalbank. BKB--Basler Kantonalbank. GLKB--Glarner Kantonalbank. GKB--Graubuendne Kantonalbank. LUKB--Luzerner Kantonalbank. SZKB--Schwyzer Kantonalbank. ZKB--Zuercher Kantonalbank. ZGKB--Zuger Kantonalbank. Source: S&P Global Ratings.

Copyright © 2023 by Standard & Poor's Financial Services LLC, All rights reserved.

We expect customer loans will continue to exceed customer deposits at 105%-115% in the next two years. Wholesale funding accounts for about 21% of the total funding base. Wholesale funding mostly consists of covered bonds, which we view as a reliable and stable source of funding in Switzerland, akin customer deposits. In our view, shareholder and guarantee structure will continue to support the bank's access to low-cost, long-term, wholesale funding.

Our liquidity ratio--broad liquid assets to total assets--was 18.9x for the same period, indicating a good buffer to cover an extended period without access to market funding in an adverse scenario. Broad liquid assets to short-term wholesale funding equals 7.4x. These ratios are in line with most domestic peers', but do not exceed superior ratios of other banks where we assign a stronger score.

We do not think that the bank would be exposed to large withdrawals of customer deposits in times of stress owing to ZGKB's close ties with, and the statutory guarantee by, the canton. On the contrary, during increased market stress in early 2023, we observed a flight to quality that strengthened ZGKB's funding and liquidity profile.

## **Comparable Rating Analysis**

We deduct one notch from the group's SACP under our comparable ratings analysis. We view the bank as more

exposed to the economic cycle due to its substantial commercial real estate portfolio (22.4% of loan portfolio at year-end 2022) and exposure to real estate developers in the Canton of Zug. We believe that single-name concentrations in the corporate portfolio, driven by the canton's attractive tax regime, contribute to a weaker overall assessment, which is more in line with other Swiss peers at the 'a' level such as Luzerner Kantonalbank, Banque Cantonale de Geneve, and Banque Cantonale Vaudoise.

### Support: Four Notches Of Uplift For Extremely High Likelihood Of **Extraordinary Support**

The long-term rating on ZGKB is four notches higher than its SACP. This reflects our opinion of an extremely high likelihood of timely and sufficient extraordinary government support from its owner, given the bank's integral link with and very important role for the canton.

This view is supported by ZGKB's contribution to the development of the canton and its state guarantee, incorporated in the law. The guarantee does not ensure timely repayment, under our definitions, but we believe that the canton has strong incentives to help the bank meet its obligations on time given the bank's importance to the regional economy.

We believe there is an extremely high likelihood that the canton would provide sufficient and timely support to the bank given that a default could severely damage Zug's reputation.

#### **Environmental, Social, And Governance**

ESG factors have no material influence on our credit rating analysis of ZGKB. As stipulated by law, the cantonal bank's mandate is focused on providing basic financial services to the canton's population, and supporting economic development in the region. We view the bank's offering of transformation advice to clients as well as its sustainability in asset management as positive. However, environmental and social factors are only marginally supportive of our credit rating analysis.

## **Key Statistics**

Table 1

Zuger KantonalbankKey figures							
	Fiscal year end Dec. 31						
	YTD Jun-2023	2022	2021	2020	2019		
Adjusted assets	19,658	18,558	18,148	16,915	15,694		
Customer loans (gross)	14,705	14,279	13,771	13,039	12,720		
Adjusted common equity	1,382	1,313	1,334	1,302	1,297		
Operating revenues	155	251	236	222	220		
Noninterest expenses	77	133	122	114	112		
Core earnings	64	100	100	98	91		

YTD--Year to date.

Table 2

Zuger KantonalbankBusiness position					
	Fise	cal year	end Dec.	31	
	YTD Jun-2023	2022	2021	2020	2019
Return on average common equity	8.75	6.87	5.45	5.48	5.53

YTD--Year to date.

Table 3

Zuger KantonalbankCapital and earning	ngs					
	Fiscal year end Dec. 31					
	YTD Jun-2023	2022	2021	2020	2019	
Tier 1 capital ratio	16.60	17.10	17.90	18.10	18.20	
S&P Global Ratings' RAC ratio before diversification	N/A	23.70	23.57	N/A	N/A	
S&P Global Ratings' RAC ratio after diversification	N/A	14.17	15.78	N/A	N/A	
Adjusted common equity/total adjusted capital	100.00	100.00	100.00	100.00	100.00	
Net interest income/operating revenues	66.56	62.71	64.13	67.03	67.20	
Fee income/operating revenues	24.91	28.65	27.74	24.48	22.35	
Market-sensitive income/operating revenues	6.30	6.42	5.72	5.76	7.02	
Cost to income ratio	49.50	52.85	51.58	51.44	51.15	
Preprovision operating income/average assets	0.82	0.64	0.65	0.66	0.70	
Core earnings/average managed assets	0.67	0.54	0.57	0.60	0.60	

RAC--Risk adjusted capital. N/A--Not applicable.

Table 4

Zuger KantonalbankRisk-a	djusted capita	al framework o	lata		
(CHF 000s)	Exposure*	Basel III RWA	Average Basel III RW(%)	S&P Global Ratings' RWA	Average S&P Global Ratings' RW (%)
Credit risk					
Government and central banks	3,627,071	59,433	2	9,399	0
Of which regional governments and local authorities	125,858	10,046	8	4,531	4
Institutions and CCPs	43,418	13,062	30	7,379	17
Corporate	2,793,539	2,237,630	80	1,842,406	66
Retail	12,202,508	4,670,267	38	3,147,321	26
Of which mortgage	11,459,894	4,138,038	36	2,657,549	23
Securitization§	0	0	0	0	0
Other assets†	117,041	70,029	60	115,787	99
Total credit risk	18,783,577	7,050,421	38	5,122,292	27
Credit valuation adjustment					
Total credit valuation adjustment		4,408		0	
Market Risk					
Equity in the banking book	0	0	0	0	0
Trading book market risk		32,901		49,352	
Total market risk		32,901		49,352	

Table 4

Zuger KantonalbankRisk-a	djusted capita	al framework d	lata (cont.)		
Operational risk					
Total operational risk		440,388		371,585	
	Exposure	Basel III RWA	Average Basel II RW (%)	S&P Global Ratings' RWA	% of S&P Global Ratings' RWA
Diversification adjustments					
RWA before diversification		7,669,680		5,543,229	100
Total diversification/ Concentration adjustments				3,724,879	67
RWA after diversification		7,669,680		9,268,107	167
		Tier 1 capital	Tier 1 ratio (%)	Total adjusted capital	S&P Global Ratings' RAC ratio (%)
Capital ratio					
Capital ratio before adjustments		1,312,592	17.1	1,313,492	23.7
Capital ratio after adjustments‡		1,312,592	17.1	1,313,492	14.2

<sup>\*</sup>Exposure at default. §Securitization exposure includes the securitization tranches deducted from capital in the regulatory framework. †Exposure and S&P Global Ratings' risk-weighted assets for equity in the banking book include minority equity holdings in financial institutions. ‡Adjustments to tier 1 ratio are additional regulatory requirements (e.g. transitional floor or pillar 2 add-ons). RWA--Risk-weighted assets. RW--Risk weight. RAC--Risk-adjusted capital. CHF--Swiss franc. Sources: Company data as of Dec. 31, 2022, S&P Global Ratings.

Table 5

Zuger KantonalbankRisk position					
	Fise	al year	end Dec	:. 31	
	YTD Jun-2023 2022 2021 2020 201				
Growth in customer loans	5.97	3.69	5.61	2.51	4.32
Total diversification adjustment/S&P Global Ratings' RWA before diversification	N/A	67.20	49.42	N/A	N/A
Total managed assets/adjusted common equity (x)	14.26	14.17	13.60	12.99	12.10
New loan loss provisions/average customer loans	0.05	0.02	0.00	0.00	0.00
Gross nonperforming assets/customer loans + other real estate owned	0.20	0.21	0.27	0.24	0.44
Loan loss reserves/gross nonperforming assets	N/A	284.14	218.33	242.73	100.20

N/A--Not applicable. RWA--Risk-weighted asset.

Table 6

Zuger KantonalbankFunding and liquid	ity					
	Fiscal year end Dec. 31					
	YTD Jun-2023	2022	2021	2020	2019	
Core deposits/funding base	76.49	73.90	63.17	65.93	68.23	
Customer loans (net)/customer deposits	106.01	112.70	130.36	127.66	130.76	
Long-term funding ratio	97.40	95.87	84.60	89.49	93.45	
Stable funding ratio	119.18	114.75	103.43	107.24	106.82	
Short-term wholesale funding/funding base	2.80	4.46	16.70	11.44	7.17	
Regulatory net stable funding ratio	152.00	148.00	137.00	N/A	N/A	
Broad liquid assets/short-term wholesale funding (x)	7.38	4.10	1.20	1.63	2.00	
Broad liquid assets/total assets	18.98	16.76	18.38	16.97	12.98	

Table 6

Zuger KantonalbankFunding and liquidi	ty (cont.)				
	Fiscal year end Dec. 31				
	YTD Jun-2023	2022	2021	2020	2019
Broad liquid assets/customer deposits	26.97	24.77	31.76	28.27	21.03
Net broad liquid assets/short-term customer deposits	24.06	19.32	5.37	11.09	10.67
Regulatory liquidity coverage ratio (LCR) (x)	198.00	152.00	140.00	161.00	155.00
Short-term wholesale funding/total wholesale funding	11.89	17.11	45.35	33.58	22.58
Narrow liquid assets/3-month wholesale funding (x)	17.19	5.93	1.54	2.18	3.16

YTD--Year to date. N/A--Not applicable.

Issuer credit rating	AA+/Stable/A-1+	
SACP	a	
Anchor	a-	
Economic risk	1	
Industry risk	3	
Business position	Adequate	
Capital and earnings	Very strong	
Risk position	Adequate	
Funding	Adequate	
Liquidity	Adequate	
Comparable ratings analysis	-1	
Support	4	
ALAC support	0	
GRE support	4	
Group support	0	
Sovereign support	0	
Additional factors	0	

ALAC--Additional loss-absorbing capacity. GRE--Government-related entity. SACP--Stand-alone credit profile.

#### **Related Criteria**

- Criteria | Financial Institutions | Banks: Banking Industry Country Risk Assessment Methodology And Assumptions, Dec. 9, 2021
- Criteria | Financial Institutions | General: Financial Institutions Rating Methodology, Dec. 9, 2021
- General Criteria: Environmental, Social, And Governance Principles In Credit Ratings, Oct. 10, 2021
- Criteria | Financial Institutions | General: Risk-Adjusted Capital Framework Methodology, July 20, 2017
- General Criteria: Methodology For Linking Long-Term And Short-Term Ratings, April 7, 2017
- General Criteria: Rating Government-Related Entities: Methodology And Assumptions, March 25, 2015
- General Criteria: Principles Of Credit Ratings, Feb. 16, 2011

#### Related Research

Switzerland

- Swiss Banking Sector 2023: Balance Sheets Remain Robust, Sep. 19, 2023
- Banking Industry Country Risk Assessment: Switzerland, Aug. 18 2023

#### Ratings Detail (As Of December 1, 2023)\* **Zuger Kantonalbank Issuer Credit Rating** AA+/Stable/A-1+ **Issuer Credit Ratings History** AA+/Stable/A-1+ 08-Nov-2022 **Sovereign Rating**

AAA/Stable/A-1+

<sup>\*</sup>Unless otherwise noted, all ratings in this report are global scale ratings. S&P Global Ratings' credit ratings on the global scale are comparable across countries. S&P Global Ratings' credit ratings on a national scale are relative to obligors or obligations within that specific country. Issue and debt ratings could include debt guaranteed by another entity, and rated debt that an entity guarantees.

Copyright © 2023 by Standard & Poor's Financial Services LLC. All rights reserved.

No content (including ratings, credit-related analyses and data, valuations, model, software or other application or output therefrom) or any part thereof (Content) may be modified, reverse engineered, reproduced or distributed in any form by any means, or stored in a database or retrieval system, without the prior written permission of Standard & Poor's Financial Services LLC or its affiliates (collectively, S&P). The Content shall not be used for any unlawful or unauthorized purposes, S&P and any third-party providers, as well as their directors, officers, shareholders, employees or agents (collectively S&P Parties) do not guarantee the accuracy, completeness, timeliness or availability of the Content. S&P Parties are not responsible for any errors or omissions (negligent or otherwise), regardless of the cause, for the results obtained from the use of the Content, or for the security or maintenance of any data input by the user. The Content is provided on an "as is" basis. S&P PARTIES DISCLAIM ANY AND ALL EXPRESS OR IMPLIED WARRANTIES, INCLUDING, BUT NOT LIMITED TO, ANY WARRANTIES OF MERCHANTABILITY OR FITNESS FOR A PARTICULAR PURPOSE OR USE, FREEDOM FROM BUGS, SOFTWARE ERRORS OR DEFECTS, THAT THE CONTENT'S FUNCTIONING WILL BE UNINTERRUPTED OR THAT THE CONTENT WILL OPERATE WITH ANY SOFTWARE OR HARDWARE CONFIGURATION. In no event shall S&P Parties be liable to any party for any direct, incidental, exemplary, compensatory, punitive, special or consequential damages, costs, expenses, legal fees, or losses (including, without limitation, lost income or lost profits and opportunity costs or losses caused by negligence) in connection with any use of the Content even if advised of the possibility of such damages.

Credit-related and other analyses, including ratings, and statements in the Content are statements of opinion as of the date they are expressed and not statements of fact. S&P's opinions, analyses and rating acknowledgment decisions (described below) are not recommendations to purchase, hold, or sell any securities or to make any investment decisions, and do not address the suitability of any security. S&P assumes no obligation to update the Content following publication in any form or format. The Content should not be relied on and is not a substitute for the skill, judgment and experience of the user, its management, employees, advisors and/or clients when making investment and other business decisions. S&P does not act as a fiduciary or an investment advisor except where registered as such. While S&P has obtained information from sources it believes to be reliable, S&P does not perform an audit and undertakes no duty of due diligence or independent verification of any information it receives. Ratingrelated publications may be published for a variety of reasons that are not necessarily dependent on action by rating committees, including, but not limited to, the publication of a periodic update on a credit rating and related analyses.

To the extent that regulatory authorities allow a rating agency to acknowledge in one jurisdiction a rating issued in another jurisdiction for certain regulatory purposes, S&P reserves the right to assign, withdraw or suspend such acknowledgment at any time and in its sole discretion. S&P Parties disclaim any duty whatsoever arising out of the assignment, withdrawal or suspension of an acknowledgment as well as any liability for any damage alleged to have been suffered on account thereof.

S&P keeps certain activities of its business units separate from each other in order to preserve the independence and objectivity of their respective activities. As a result, certain business units of S&P may have information that is not available to other S&P business units. S&P has established policies and procedures to maintain the confidentiality of certain non-public information received in connection with each analytical process.

S&P may receive compensation for its ratings and certain analyses, normally from issuers or underwriters of securities or from obligors. S&P reserves the right to disseminate its opinions and analyses. S&P's public ratings and analyses are made available on its Web sites, www.spglobal.com/ratings (free of charge), and www.ratingsdirect.com (subscription), and may be distributed through other means, including via S&P publications and third-party redistributors. Additional information about our ratings fees is available at www.spglobal.com/usratingsfees.

STANDARD & POOR'S, S&P and RATINGSDIRECT are registered trademarks of Standard & Poor's Financial Services LLC.